



DATE: January 22, 2025

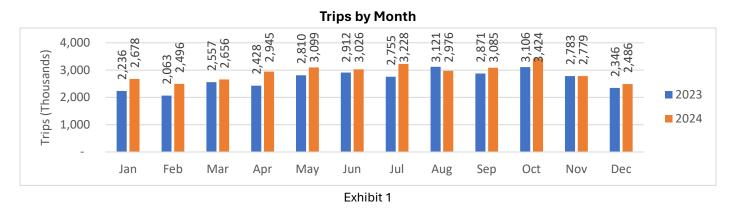
TO: Board of Directors

FROM: Jim Derwinski, CEO/Executive Director

SUBJECT: December 2024 Ridership Trends

This memo describes ridership patterns in 2024, including ridership and service recovery by line and service period. Data in this report is preliminary.

In December 2024, Metra provided 2.5 million passenger trips. Compared to November, December had one less weekday, one less Saturday, and one additional Sunday/holiday. Compared to December 2023, December 2024 ridership increased 6%. December 2024 had one additional weekday, one less Saturday, and the same number of Sunday/holidays compared to last year.





Weekday Passenger Loads

December average weekday passenger loads were 139,600, which was 58% of 2019 levels.

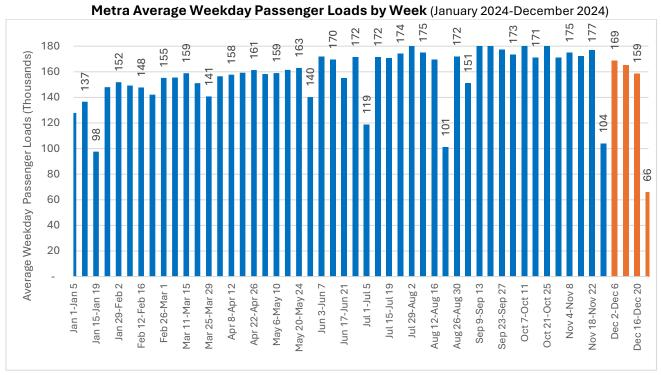
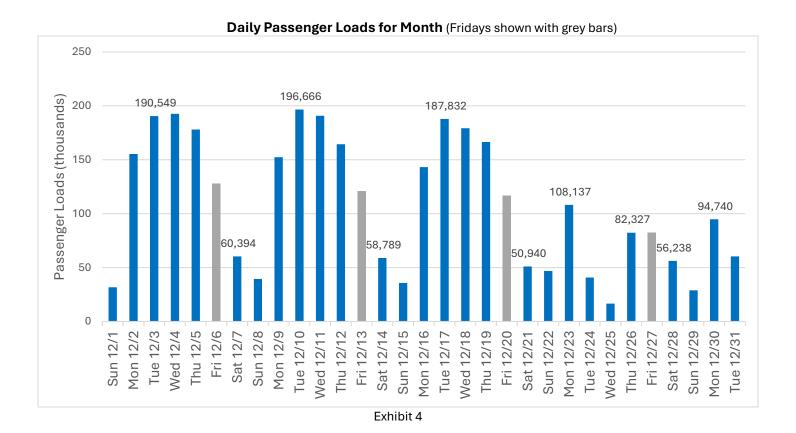


Exhibit 3

	2024											
	Jan	Feb	Mar	Apr	May	Jun	Jul	Aug	Sep	Oct	Nov	Dec
Avg Weekday Passenger Loads Chg. from Prior Month	0%	+13%	0%	+6%	+1%	+4%	0%	-6%	+13%	0%	-10%	-14%



November Ridership Highlights

- Metra operated a reduced schedule on Dec 24, 25, and 31. Metra offered a \$7 pass on Dec 25 and free rides after 6 pm on Dec 31.
- Metra offered three additional trains for Chicago Bears games on Sunday, December 22. The UP-N extra train provided 800 trips that day while the ME extra train provided 350 trips.

Staff continues to monitor new policies related to fares and ticket purchasing changes. The table below provides a summary of the changes along with initial observations.

Long Term Policy Changes

Initial Observations

UIC UPASS+	Over 4,100 students continued enrollment in the UPASS+ program in					
	December, recording 39,000 rides.					
Day Pass 5-Pack replaces 10-Ride	The Day Pass 5-Pack made up about 15% of ridership in December					
Ticket	2024, compared to the 10-Ride Ticket share of 16% in December 2023.					
Ticket Windows Close	Metra closed ticket windows in February 2024. In December, the Ventra app was used for 82% of all rides and vending machines were used for 10% of all rides.					
Bicycles always allowed on trains after Feb 1, provided space is available	Metra carried 18,400 bikes, 7% more in December 2024 compared to last year.					
Access Card	In December, the Access Card program recorded 15,000 trips, accounting for 6% of all Metra reduced fare trips.					
Discount for Outer Zone Trips	The share of Metra trips not going downtown increased to 9% in December 2024, up from 8% compared to December of 2023.					

Service Status

Metra continuously evaluates its service to improve operations and ridership outcomes as well as to move toward a regional rail service model as described in Metra's 2023-2027 Strategic Plan, My Metra, Our Future. Over the past two years, Metra has looked for opportunities to enhance schedules to standardize stopping patterns and to increase midday service levels, as has been done for five lines (BNSF, Metra Electric, Rock Island, Union Pacific North, and Union Pacific Northwest). These lines have demonstrated a stronger midday recovery than other lines. In May 2024, Metra implemented a new weekend schedule for the BNSF Line to achieve near hourly service in both directions on both Saturday and Sunday. Having the same level of service for both Saturday and Sunday is a first for Metra and something that will be considered for other lines going forward when feasible.

Ridership Recovery by Line & Service Period (December 2024 as a percentage of December 2019)

Line	Peak	Rev Peak	Midday	Evening	Weekday	Saturday	Sunday
BNSF	51%	66%	76%	66%	56%	86%	89%
HC	48%	-	-	_	46%	-	-
MD-N	53%	50%	62%	58%	54%	77%	77%
MD-W	41%	61%	62%	61%	46%	74%	69%
ME	38%	100%	73%	76%	49%	71%	81%
NCS	35%	31%	63%	_	37%	-	-
RI	42%	89%	70%	53%	46%	70%	60%
SWS	46%	42%	46%	23%	45%	-	-
UP-N	65%	94%	119%	118%	80%	101%	128%
UP-NW	54%	81%	91%	82%	64%	112%	102%
UP-W	62%	90%	82%	71%	67%	90%	80%
Total	51%	78%	80%	72%	58%	89%	90%

Exhibit 5

Monthly Pass and U-Pass Sales

Monthly Pass sales decreased -13% compared to last month which follows seasonal trends due to the holidays. Notably, December 2024 Monthly Pass sales were up 37% compared to December last year.

In August 2024, Metra began a pilot program with the University of Illinois Chicago (UIC), introducing a new mobile-only U-Pass ticket. The ticket allows for unlimited rides during the designated month, delivered monthly to students, with a validity period aligned to the academic calendar. These tickets are included in the chart below.

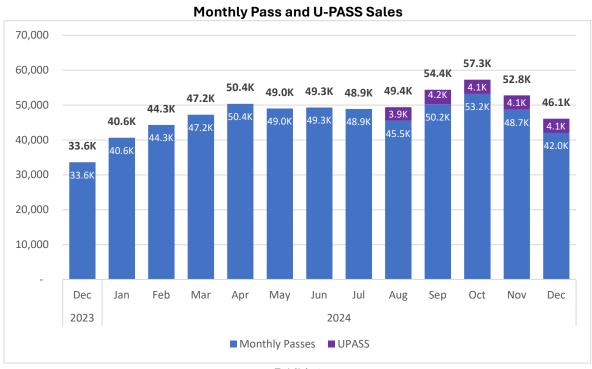


Exhibit 6

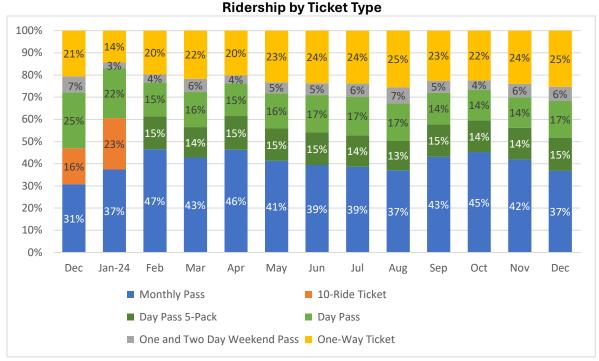


Exhibit 7

Note: Exhibit 7 excludes RTA ride free trips. U-PASS tickets are included with Monthly Pass.

Ticket Sales

The following tables show ticket sales and ridership by ticket type and sales channel.

Ticket Sales and Ridership by Ticket Type (thousands)

		Ticl	cet Sales		Ridership				
Ticket Type	Dec 2023	Dec 2024	Dec 2023 Share	Dec 2024 Share	Dec 2023	Dec 2024	Dec 2023 Share	Dec 2024 Share	
Monthly Pass	34	46	4%	5%	709	902	30%	36%	
10-Ride Ticket	38	-	4%	0%	376	-	16%	0%	
Day Pass 5-Pack	-	39	0%	4%	-	367	0%	15%	
Day Pass	307	214	32%	21%	582	405	25%	16%	
One Way	484	621	50%	62%	484	621	21%	25%	
One Day Weekend Pass	79	77	8%	8%	132	135	6%	5%	
Two Day Weekend Pass	17	11	2%	1%	33	22	1%	1%	
RTA Ride Free Permit	ı	-	0%	0%	40	35	2%	1%	
Total	959	1,008	100%	100%	2,356	2,486	100%	100%	

Exhibit 8

Ridership by Sales Channel (thousands)

		Ticke	t Sales		Ridership				
Sales Channel	Dec 2023	Dec 2024	Dec 2023 Share	Dec 2024 Share	Dec 2023	Dec 2024	Dec 2023 Share	Dec 2024 Share	
Conductor	83	68	9%	7%	94	74	4%	3%	
Commuter Benefit	6	5	1%	0.5%	101	100	4%	4%	
Ventra App	760	825	80%	83%	1,806	2,026	77%	82%	
Ticket Agent	80	-	8%	0%	267	-	11%	0%	
Vending Machine	21	100	2%	10%	41	241	2%	10%	
RTA Ride Free Permit	-	-	0%	0%	40	35	2%	1%	
Total	951	997	100%	100%	2,348	2,476	100%	100%	

Exhibit 9

Note: Values in Exhibits 8 and 9 do not add to total ridership due to Group Sales, Marketing Sales, and Refund Adjustments, 2024 data are preliminary and subject to revision as data are continuously reviewed throughout the year. UPASS tickets are included with Monthly Pass.

Prepared by: Aaron Maertins, Director, Operations Planning & Project Management
Steven Mannella, Manager, Transportation Planning, Operations Planning & Project Management
Cody Wolcott, Principal Transportation Planner, Operations Planning & Project Management